









DNA methylation opportunities in UK Biobank

Riccardo Marioni, University of Edinburgh

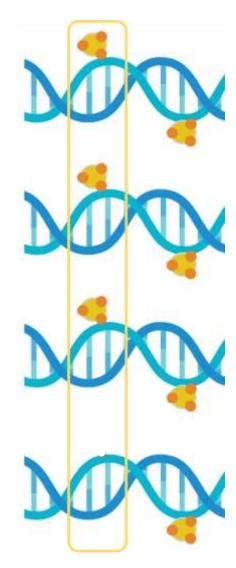




DNA methylation (DNAm)

- An epigenetic mechanism
- CH₃ addition to cytosine at a CpG
- Involved in gene regulation
- Genome-wide
- Dynamic
- Cell- and tissue-specific

75% methylation at this CpG

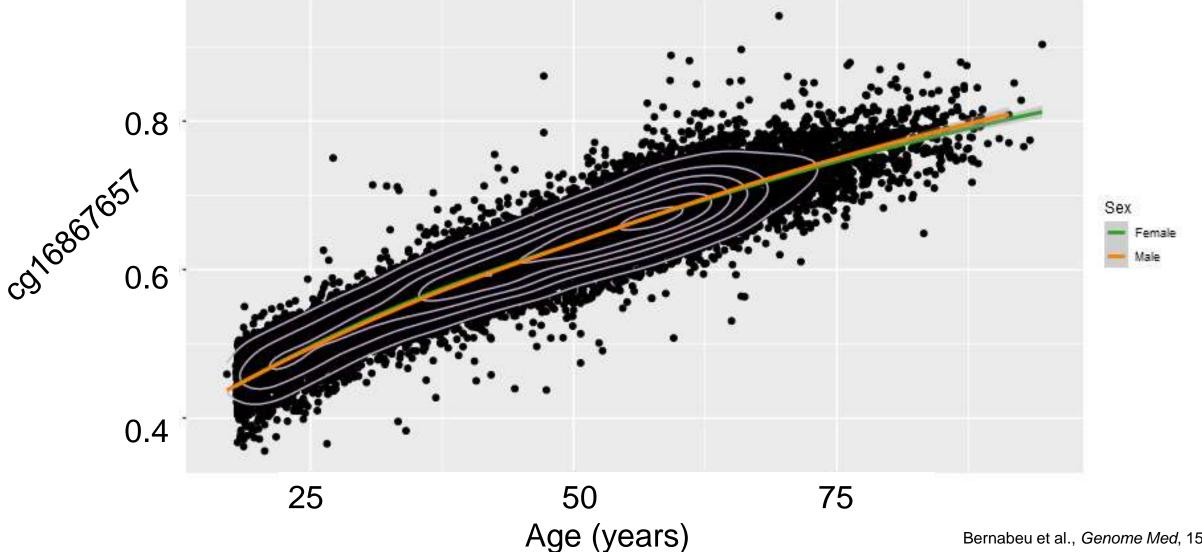


DNAm and ageing







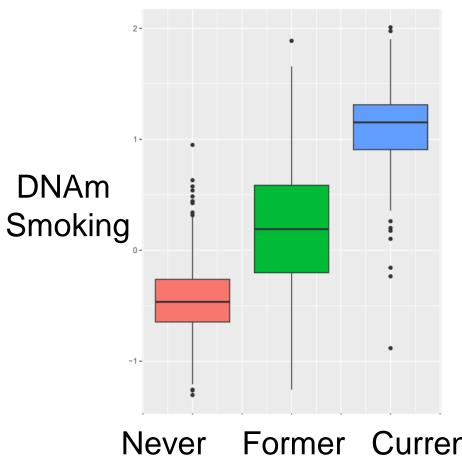


Measuring lifestyle objectively



DNAm prediction of smoking

- Elastic Net predictor
 - Input = 1,238 EWAS CpG hits from literature
- Train in Generation Scotland (n~18k)
- Test in Lothian Birth Cohort 1936 (n~800)
- Correlation with pack years r = 0.75
- **AUC** discrimination:
 - Current vs never 0.98
 - Current vs former 0.90
 - Former vs never 0.85

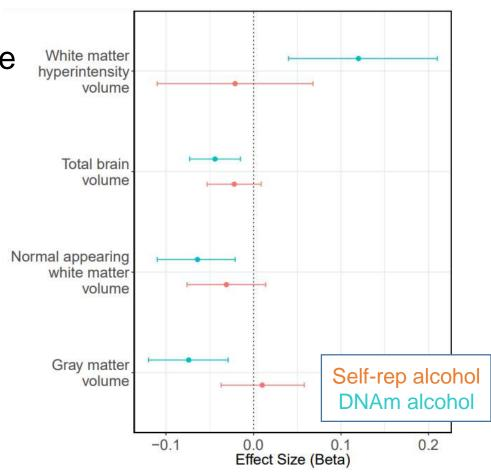


Former Current



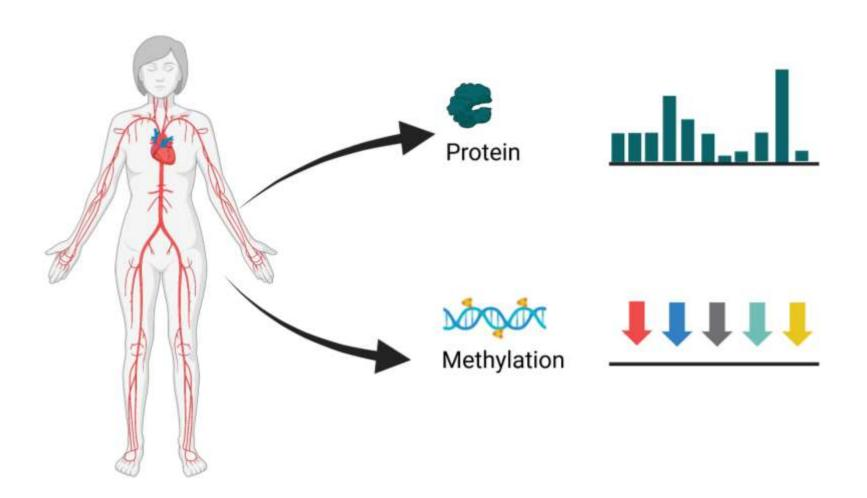
DNAm prediction of alcohol & assocs with brain imaging

- Elastic Net predictor
 - Input = 3,999 EWAS CpG hits from literature
- Train in Generation Scotland (n~17k)
- Test in Lothian Birth Cohorts (LBC):
 - $r_{LBC1921} = 0.42$
 - $r_{LBC1936} = 0.43$

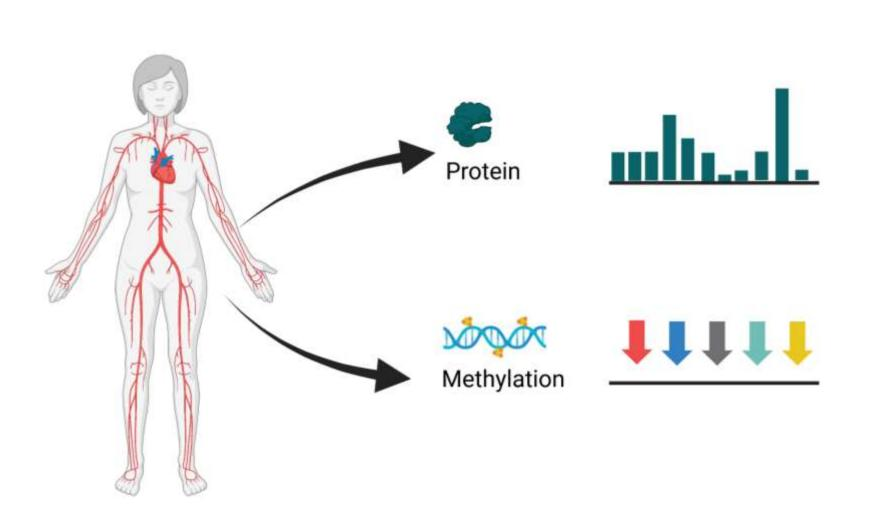


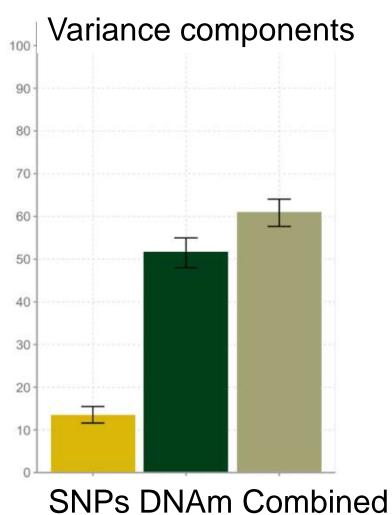
Tracking chronic inflammation

C-reactive protein



C-reactive protein



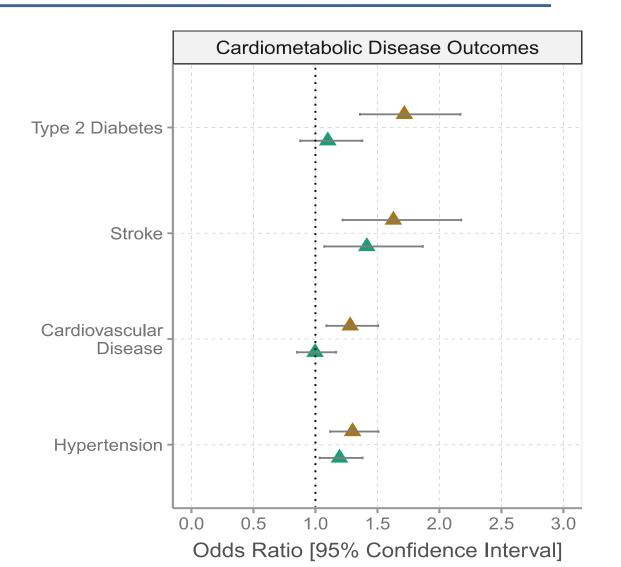


C-reactive protein

 Elastic Net predictor trained in Generation Scotland (n~18k)

Test Cohort		r _{max}
Lothian Birth Cohorts	Older EA (Scottish)	0.47
ALSPAC	EA mothers (English)	0.39
	EA offspring (English)	0.30 (age 15)
HELIOS	Chinese Singaporean	0.39
	Malay Singaporean	0.45
	Indian Singaporean	0.53
SABRE	South Asians (living in UK)	0.28
	EA (living in UK)	0.33

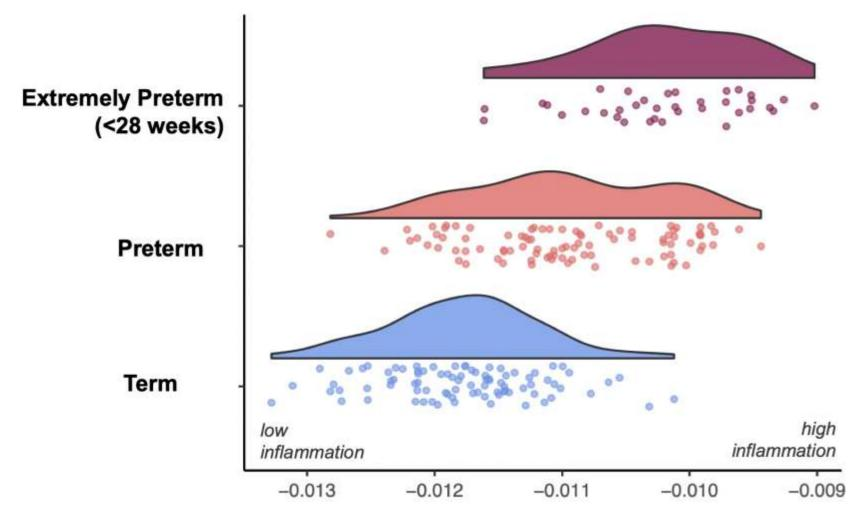
Measured vs DNAm CRP with outcomes in Lothian Birth Cohort 1936



DNAm CRP
Measured CRP

CRP EpiScore in infants











DNAm C-reactive Protein

Conole et al. Brain Behav Immun, 110, 322-338 2023

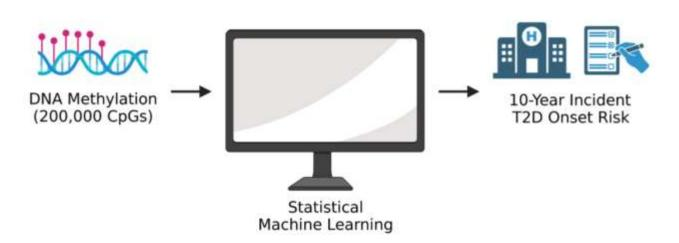
Disease prediction

DNAm and incident T2D

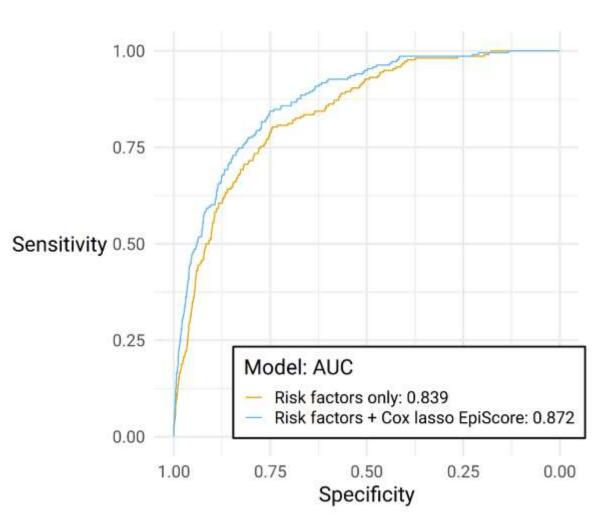
Cheng et al. *Nat Aging*, 3, 450-458, 2023



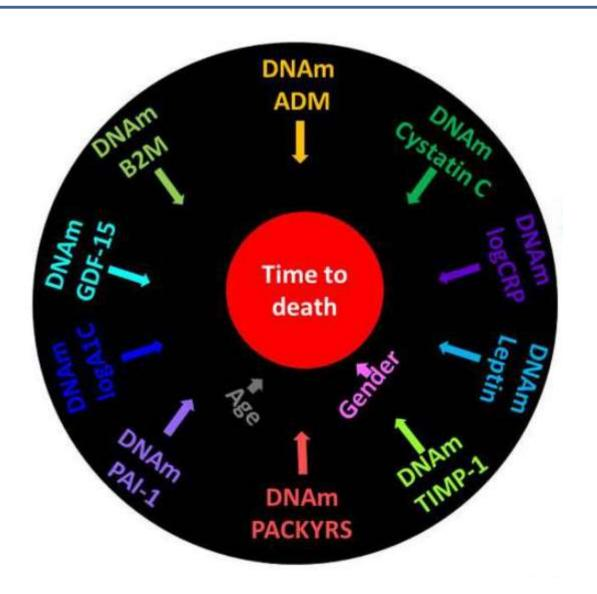
	Cases	Controls
Train	374	9,461
Test	252	4,526

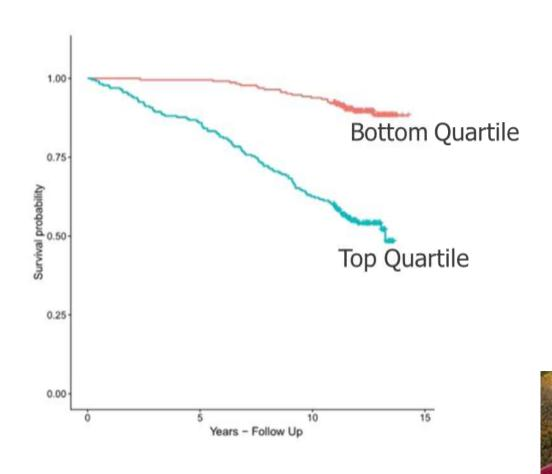


Covariates: age, sex, BMI, family history, hypertension



GrimAge



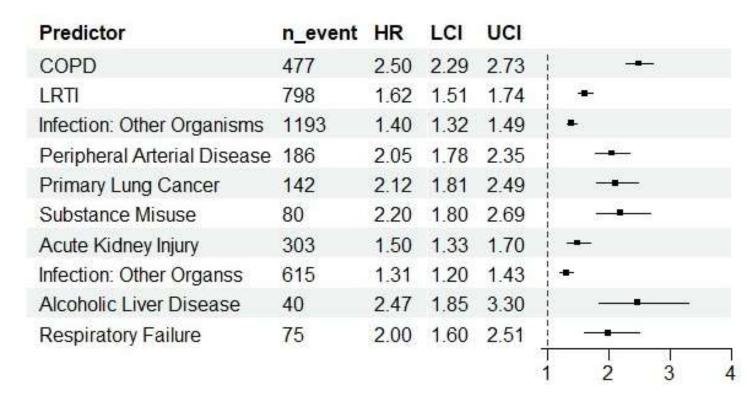


Lu et al. Aging 2019; 11(2): 303-327 Lu et al. Aging 2022; 14(23): 9484-9549

Hillary, Stevenson et al. Mol Psych 2021; 26(8): 3806-3816

GrimAge and 308 incident diseases in GenScot

- Cox PH for incident outcomes
- 16 years follow up
- 308 diseases as per Kuan et al. Lancet Dig Health 2019
- Covariates: age, sex, bmi, education, deprivation, smoking

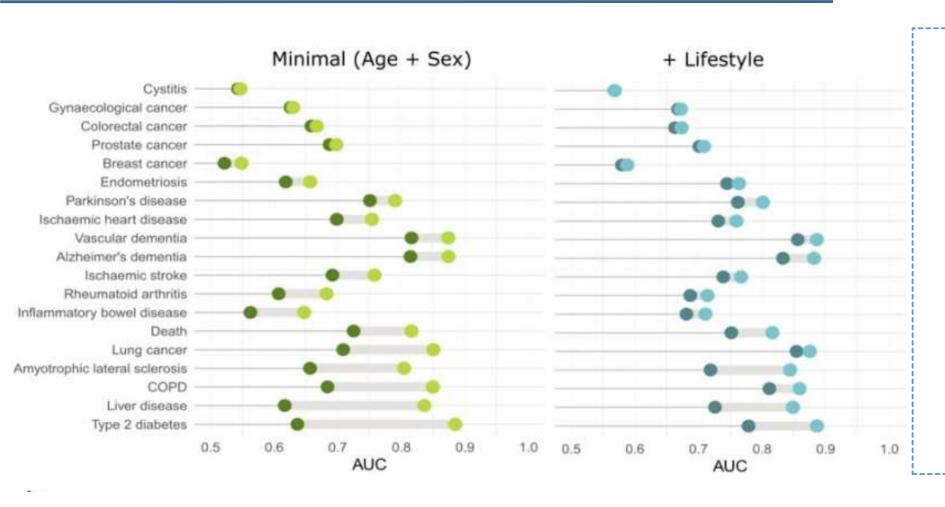


Top 10 assocs by p-value HR per SD of GrimAge accel (unpublished)





Proteomic predictors in UK Biobank (n~50k)



education
BMI
Smoking
social deprivation
physical activity
alcohol intake

- Objective measurement of lifestyle patterns
 - Sensitive marker of obesity, smoking, and alcohol

- Objective measurement of lifestyle patterns
 - · Sensitive marker of obesity, smoking, and alcohol
- Track chronic inflammation
 - DNAm proteins can augment measured protein assocs
 - 109 DNAm proteins reported in Gadd et al. Elife 2022

- Objective measurement of lifestyle patterns
 - Sensitive marker of obesity, smoking, and alcohol
- Track chronic inflammation
 - DNAm proteins can augment measured protein assocs
- Help other cohorts "impute" variables
 - Predictors translate well across ages and ancestries

- Objective measurement of lifestyle patterns
 - Sensitive marker of obesity, smoking, and alcohol
- Track chronic inflammation
 - DNAm proteins can augment measured protein assocs
- Help other cohorts "impute" variables
 - Predictors translate well across ages and ancestries
- Disease prediction and risk stratification

- Objective measurement of lifestyle patterns
 - Sensitive marker of obesity, smoking, and alcohol
- Track chronic inflammation
 - DNAm proteins can augment measured protein assocs
- Help other cohorts "impute" variables
 - Predictors translate well across ages and ancestries
- Disease prediction and risk stratification
- Multi-omics (PRS + proteins + DNAm)

- Objective measurement of lifestyle patterns
 - · Sensitive marker of obesity, smoking, and alcohol
- Track chronic inflammation
 - DNAm proteins can augment measured protein assocs
- Help other cohorts "impute" variables
 - Predictors translate well across ages and ancestries
- Disease prediction and risk stratification

Not enough time to mention....

mQTLs and causal inference EWAS of complex traits

Multi-omics (PRS + proteins + DNAm)

@MarioniGroup









Riccardo Marioni

Daniel McCartney Rob Hillary Elena Bernabeu Jure Mur Karla Monterrubio

Danni Gadd Yipeng Cheng Ola Chybowska Hannah Smith Josie Robertson

Ella Davyson Barry Ryan



Generation Scotland and Lothian Birth Cohorts: Volunteers & Research Team